Completing Form ROW-U-27 for Partial Payments

Utility Owner Job Aid

Roles Impacted

Original Effective

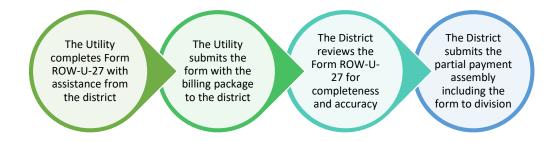
Utility Owner District Utility Coordinator

June 17, 2025

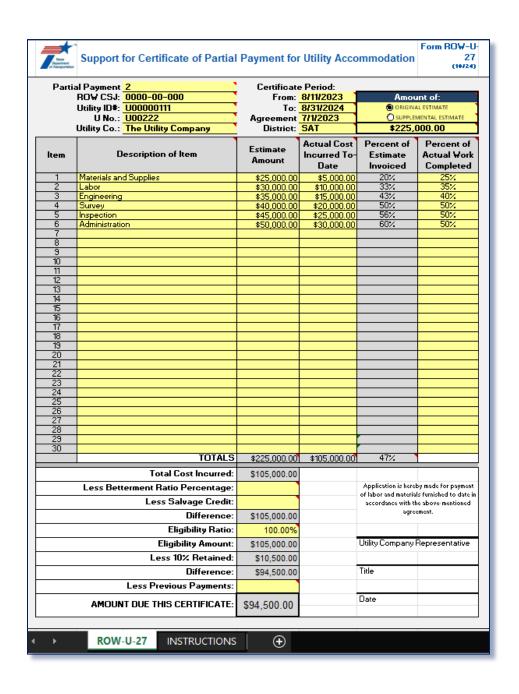


Introduction

This job aid will guide the utility and district in the steps needed to complete the ROW-U-27 for partial payments. The form ROW-U-27 will be included with every partial payment request. All required documentation (Buy America, Quit Claim, Joint Use Agreement, Bid Tabulations, etc.) as outlined in the Standard Utility Agreement is required with Partial Payment #1. Subsequent partial payments may then only note the previous submissions. A ROW-U-27 is required for all partial payments except for the FINAL "Partial" payment. The FINAL "Partial" payments in the single submitted PDF document. The FINAL "Partial" payment will be a 90% Stage Payment.



Example of Form ROW-U-27



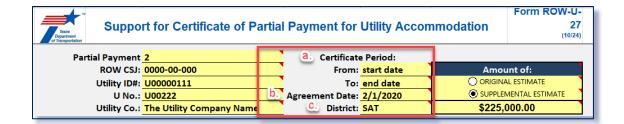
Steps

- 1. Complete the following fields.
 - a. Partial Payment Number: <u>Enter</u> the number of the Partial Payment. Numbering starts with 1 and progresses with each partial payment submittal.
 - **b.** ROW CSJ: Enter the ROW CSJ for the project. The numbers may be entered without hyphens, as the cell will auto-format.
 - **c. Utility ID#:** Enter the TxDOTCONNECT (TxC) Utility ID number for this Standard Utility Agreement (SUA). The numbers may be entered without the preceding 0's, as the cell will auto-format.
 - U No.: Enter the ROWIS Utility number if applicable.
 - d. Utility Co.: Enter the name of the Utility Company.



2. Complete the following fields.

- a. Certificate Period: Enter the dates for the costs incurred during the period covered by the billing. The ROW-U-27 dates will match the billing period stated on the utility's invoice. The District Utility Coordinator may also check that the ROW-U-27 dates match the "Dates of Work:" "Start Date" and "End Date" from form ROW-U-BillChkDist or the District Checklist and Memo Tool 3.0. Ensure the certificate period dates do not overlap with other partial payment dates. (Submissions must be no more frequently than monthly (30-day intervals).
- **b.** Agreement Date: Enter the date of the executed SUA. (If the "from" date precedes the SUA execution date, provide an explanation within the payment request memo.)
- **c. District:** <u>Select</u> the district from the dropdown.



District Checklist and Memo Tool 3.0 dates of work example:

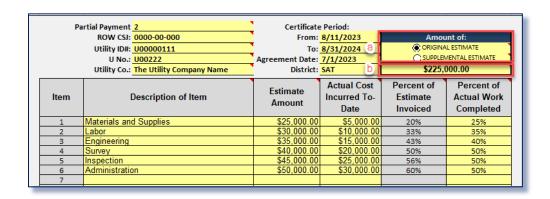
	07/01/23	•
Agreement Execution Date: Supplemental Execution Date:	07701123	1
Emergency Work Authorization Date: Dates of Work: Start Date:	08/11/23	1
End Date:	08/31/24	2024
District Date Stamp on Invoice:	03/26/25	
Currently on Day (<14):	1	`

Utility Invoice- billing dates example:

Pay period: From 08/11/2023 To 08/31/2024


3. Amount of:

- a. ORIGINAL or SUPPLEMENTAL: <u>Select</u> either "ORIGINAL ESTIMATE" indicating the estimate within the SUA, or "SUPPLEMENTAL ESTIMATE" if there has been an executed supplemental agreement (SUPP).
- b. AMOUNT: Enter the total cost estimate amount in the SUA or the revised cost estimate amount in the SUPP if applicable. In the case of a joint bid installation, the total amount is the amount payable directly to the utility.

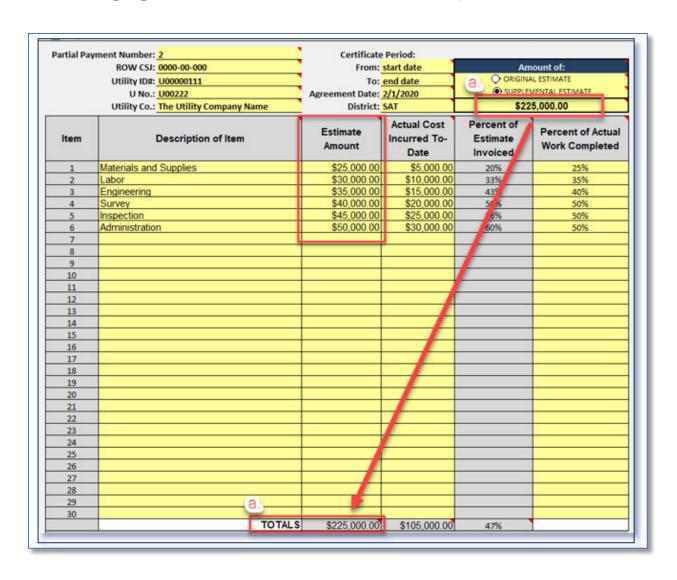


Page 5 of 13

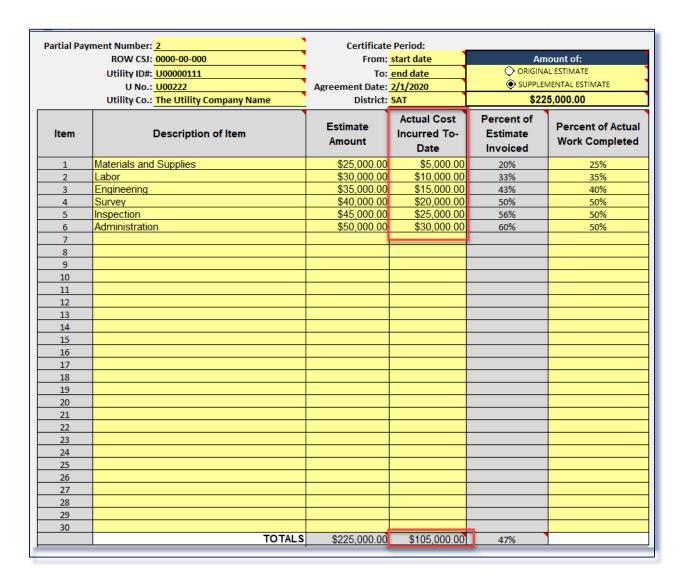
4. Description of Item: Enter the category description as it appears on the estimate within the SUA or the SUPP if applicable. (In the case of a joint bid installation, the total estimate amount listed will only be items that are directly payable to the utility.)



- **5. Estimate Amount:** Enter the amount for the line items in each category from the cost estimate within the SUA or the SUPP if applicable.
 - **a.** The "Amount of" will match the "TOTALS" amount. (This cell will be highlighted in red if these totals do not match.)

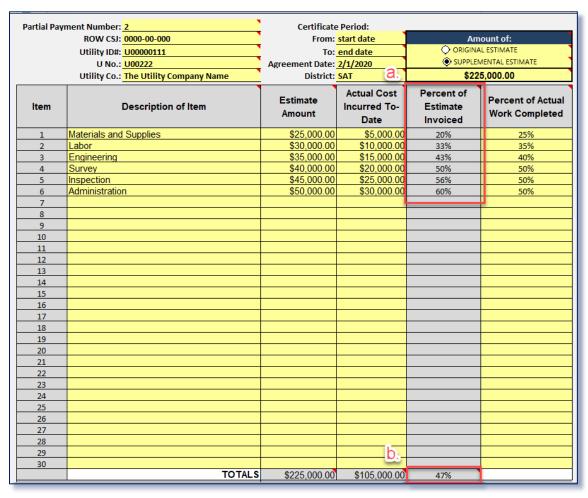


6. Actual Cost incurred to date: Enter the cumulative cost to date of each line item. (Cost billed to TxDOT that includes the current and past charges.) (The amounts will correspond with the item and the estimated amount in the columns to the left.)



7. Percent of Estimate Invoiced: THIS CELL IS AUTO-CALCULATED.

- a. This value is the percentage of the initial or supplemental revised estimate that has been invoiced up through the billing period. Caution should be used when this value exceeds the estimate (greater than 100%) or the value is significantly higher than the "Percent of Actual Work Complete" in the column to the right.
- **b.** The total average percentage cannot exceed 85%.



8. Percent of Actual Work Completed: Enter the percent of actual work completed. This represents an installation estimation of the percentage of work that has been completed. This is an opinion, not a calculation. (Certain line items may show a lower amount invoiced, but a high % of actual work completed. This suggests that additional attention may be necessary, and a supplement might be required.)

P	Partial Payment 2	Certificate	•			
	ROW CSJ: 0000-00-000		8/11/2023		unt of:	
Utility ID#: <u>U00000111</u>			To: 8/31/2024		ORIGINAL ESTIMATE	
	U No.: <u>U00222</u>		Agreement Date: 7/1/2023 District: SAT		SUPPLEMENTAL ESTIMATE \$225,000.00	
	Utility Co.: The Utility Company Name	District:				
ltem	Description of Item	Estimate Amount	Actual Cost Incurred To- Date	Percent of Estimate Invoiced	Percent of Actual Work Completed	
1	Materials and Supplies	\$25,000.00	\$5,000.00	20%	25%	
2	Labor	\$30,000.00	\$10,000.00	33%	35%	
3	Engineering	\$35,000.00	\$15,000.00	43%	40%	
4	Survey	\$40,000.00	\$20,000.00	50%	50%	
5	Inspection	\$45,000.00		56%	50%	
6	Administration	\$50,000.00	\$30,000.00	60%	50%	
7						
8						
9						
10						
11						
12						
13						
14						
15						
16						
17						
18						
19 20						
20						
22						
23						
24						
25						
26						
27						
28						
29						
30						
- 50	TOTA	ALS \$225,000.00	\$105,000.00	47%		

- Complete the following yellow highlighted fields. (Grey fields are autocalculated.)
 - **a.** Total Cost Incurred: THIS CELL IS AUTO-CALCULATED. This value represents the sum of invoices of all partial payments through the current partial payment.
 - **b.** Less Betterment Ratio Percentage: Enter the betterment ratio as stated within the SUA, or subsequent SUPP if applicable.
 - c. Less Salvage Credit: Enter the salvage credit as stated within the SUA or subsequent SUPP if applicable. Preferably the actual salvage credit documentation is provided with Partial Payment #1.
 - **d. Difference:** THIS CELL IS AUTO-CALCULATED. The value represents the total cost incurred less the betterment ratio, less the salvage credit.

	a. Total Cost Incurred:	\$105,000.00	
	Less Betterment Ratio Percentage:		Application is hereby made for payment of labor and materials furnished to date in accordance with the
	C. Less Salvage Credit:		above-mentioned agreement.
	d. Difference:	\$105,000.00	
	Eligibility Ratio:	100.00%	
	Eligibility Amount:	Eligibility Amount: \$105,000.00 Utility Company Represe	
Less 10% Retained:		\$10,500.00	
	Difference: \$94,500.00 Title		Title
Less Previous Payments:			
	AMOUNT DUE THIS CERTIFICATE:	\$94,500.00	Date

- **e.** Eligibility Ratio: Enter the eligibility ratio as stated within the SUA or subsequent SUPP if applicable.
- f. Eligibility Amount: <u>THIS CELL IS AUTO-CALCULATED.</u> The value represents the calculation of the eligible amount based on the previously entered eligibility ratio.
- g. Less 10% Retained: THIS CELL IS AUTO-CALCULATED. 10% of each partial payment is withheld.

Total Cost Incurred	1: \$105,000.00	
Less Betterment Ratio Percentage	+ ,	Application is hereby made for payment of labor and
Less Salvage Credi		materials furnished to date in accordance with the above-mentioned agreement.
Difference	\$105.000.00	•
Eligibility Ratio	100.00%	
f. Eligibility Amoun	\$105,000.00	Utility Company Representative
g. Less 10% Retained	\$10,500.00	
Difference	\$94,500.00	Title
Less Previous Payments	:	
AMOUNT DUE THIS CERTIFICATE	\$94,500.00	Date

- h. Difference: THIS CELL IS AUTO-CALCULATED. This figure represents the total amount due minus the 10% retainage.
- i. Less Previous Payments: Enter the sum of all previous partial payments. (Ex: Add all previous amounts from all previous partial payments.)
- j. AMOUNT DUE THIS CERTIFICATE: THIS CELL IS AUTO-CALCULATED. This amount should match the amount of the payment request.

Total Cost Incurred:	\$105,000.00	
Less Betterment Ratio Percentage:		Application is hereby made for payment of labor and materials furnished to date in accordance with the
Less Salvage Credit:		above-mentioned agreement.
Difference:	\$105,000.00	
Eligibility Ratio:	100.00%	
Eligibility Amount:	\$105,000.00	Utility Company Representative
Less 10% Retained:	\$10,500.00	
h. Difference:	\$94,500.00	Title
il Less Previous Payments:		
J. AMOUNT DUE THIS CERTIFICATE:	\$94,500.00	Date

10. Complete the following fields.

- **a. Utility Company Representative:** An authorized representative for the utility company must sign the form (the signature can be electronic)
- b. <u>Title: Enter</u> the Utility Company's authorized representative's title
- c. Date: Enter the date when the document was signed

Total Cost Incurred:	\$105,000.00	
Less Betterment Ratio Percentage:		Application is hereby made for payment of labor and materials furnished to date in accordance with the
Less Salvage Credit:		above-mentioned agreement.
Difference:	\$105,000.00	D
Eligibility Ratio:	100.00%	a.
Eligibility Amount:	\$105,000.00	Utility Company Representative
Less 10% Retained:	\$10,500.00	b.
Difference:	\$94,500.00	Title
Less Previous Payments:		C.
AMOUNT DUE THIS CERTIFICATE:	\$94,500.00	Date

Note: Additional instructions are included on the "**Instructions**" tab of the form. Hidden comments are provided in certain cells. (hover over the **red flags in the top right corner**)

